






## Iso

Sound-insulated inline centrifugal fans

- Sound insulation
- Motor type: AC
- Impeller type: Centrifugal forward curved blades
- Casing material: Galvanized steel

Lineup	Connected air duct size, mm	Rated power, W	Maximum airflow, m <sup>3</sup> /h
 Iso 100-2E	100	130	425
 Iso 125-2E	125	155	505
 Iso 150-2E	150	335	750
 Iso 160-2E	160	335	750
 Iso 200-4E	200	115	640